Lesson Objectives

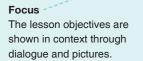
are presented.

Lesson goals and themes



Introductory Illustration

The introductory illustration helps to make the lesson objectives clear by providing a visual representation of the situation.



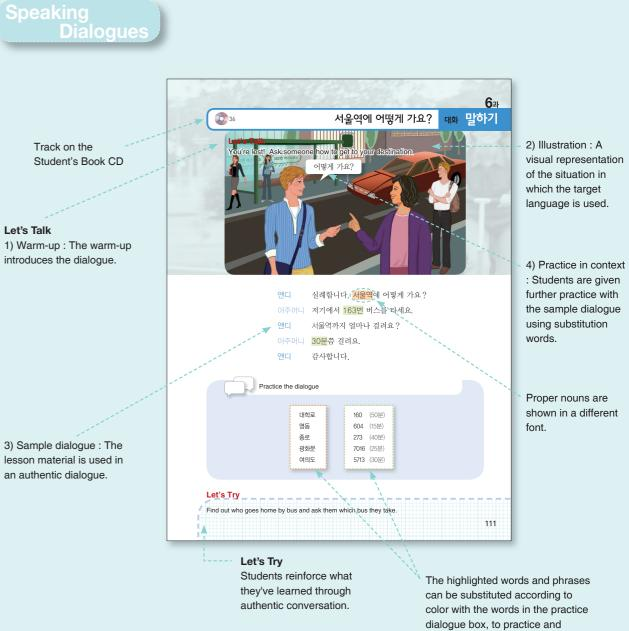
6과 말하기 _{문법2} -지 마세요 Focus Practice Talk at 여기에서 담배를 피우지 마세요. 네, 알겠어요, 죄송합니다. -X Activity Talk with your classmates. Think about what you should not do in class and make classro 108

Practice

The student focuses on the lesson's grammar through controlled conversation.

Activity

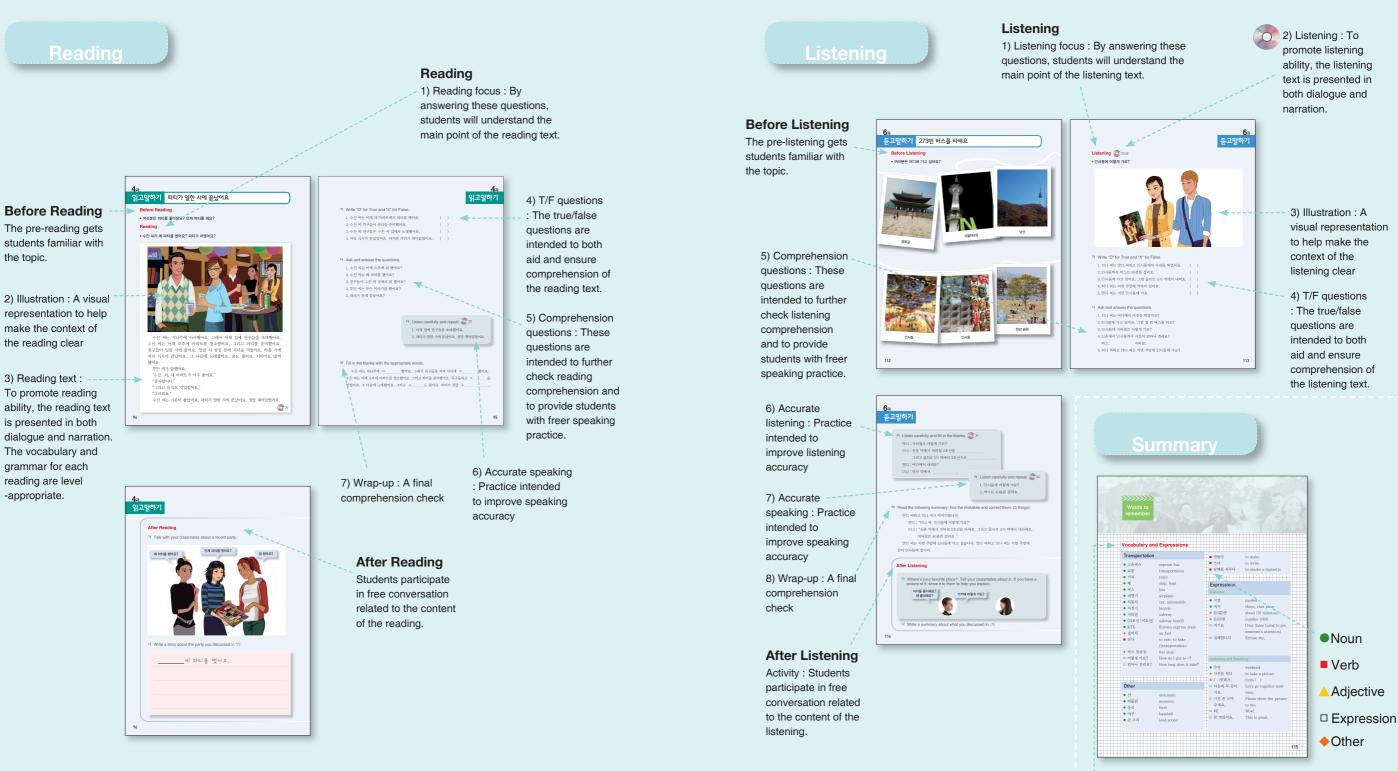
The activity portion of the unit gives more opportunities for practice so that the student may become more comfortable with the target grammar.



: Students are given further practice with the sample dialogue

shown in a different

create new conversations.



Vocabulary and Expressions

This section is divided into two parts. The first contains language related to the main topic of the unit. The second contains other vocabulary and expressions found in the speaking dialogues, reading texts and listening activities.